## The influence of technostress on anxiety disorder in higher education students during the Covid-19 pandemic

Luis Felipe Dias Lopes
Deoclécio Junior Cardoso da Silva
Nuvea Kuhn
Fabiane Volpato Chiapinoto
Mauren Pimentel Lima
Federal University of Santa Maria, Brazil



Knowledge Management & E-Learning: An International Journal (KM&EL) ISSN 2073-7904

#### **Recommended citation:**

Lopes, L. F. D., da Silva, D. J. C., Kuhn, N., Chiapinoto, F. V., & Lima, M. P. (2024). The influence of technostress on anxiety disorder in higher education students during the Covid-19 pandemic. *Knowledge Management* & *E-Learning*, *16*(1), 164–185. <a href="https://doi.org/10.34105/j.kmel.2024.16.008">https://doi.org/10.34105/j.kmel.2024.16.008</a>

# The influence of technostress on anxiety disorder in higher education students during the Covid-19 pandemic

## Luis Felipe Dias Lopes (1)

Postgraduate Program in Administration Federal University of Santa Maria, Brazil E-mail: luis.lopes@ufsm.br

### Deoclécio Junior Cardoso da Silva ®

Postgraduate Program in Administration Federal University of Santa Maria, Brazil E-mail: 15deoclecio@gmail.com

## 

Postgraduate Program in Administration Federal University of Santa Maria, Brazil E-mail: nuveak@gmail.com

## Fabiane Volpato Chiapinoto

Postgraduate Program in Administration Federal University of Santa Maria, Brazil E-mail: fabianechiapinoto@gmail.com

#### Mauren Pimentel Lima

Postgraduate Program in Nursing Federal University of Santa Maria, Brazil E-mail: maurenplima@gmail.com

\*Corresponding author

**Abstract:** This article aimed to investigate the relationship between technostress and anxiety disorder in Brazilian public higher education students during the COVID-19 pandemic. The quantitative study was based on primary data (n = 1981) collected through the structured questionnaire of a population of Brazilian public higher education students. Partial least squares structural equation modelling method and multigroup analysis were used for data analyses and to compare the constructs. Of the five dimensions of technostress analysed, techno-uncertainty and techno-complexity did not influence generalized anxiety disorder. Nonetheless, the results demonstrated that technostress was present in the lives of the students studied, demonstrating significant relationships with generalized anxiety disorder. Therefore, this study presents relevant reflections regarding prolonged exposure and additional factors that technology influenced students' quality of life, thus generating

strategic alignments to improve the mental health of students who went through the remote teaching process imposed by the COVID-19 pandemic.

Keywords: Technostress; Anxiety disorder; Covid-19 pandemic; Student

**Biographical notes**: Luis Felipe Dias Lopes is PhD in Production Engineering, The Federal University of Santa Catarina. Research professor in organizational behavior and behavioral disorders. He has published papers in Brazilian Administration Review, International Journal of Productivity and Performance Management, Frontiers in Psychology, Journal Current Psychology, Journal of Thermal Biology, Journal of Business Ethics. He is the Editor of Frontiers in Psychology and Behavioral Sciences. He is also a referee for several international journals and an evaluator of research foundation projects. More details can be found at http://lattes.cnpq.br/1074372911061770. Lider of the Research Group on Innovative Behavior, Stress and Work — GPCET, www.gpcet.com

Deoclécio Junior Cardoso da Silva is PhD in Administration. The Federal University of Santa Maria. With an emphasis on Innovation Ecosystems and Innovation Capacity. Experience in the areas of Quality in services; Multicriteria methods, Fuzzy Delphi. Interest in research regarding Innovation Ecosystems, Performance Assessment, Innovation Management, Open Innovation, Science and Technology Parks. More information can be accessed at <a href="http://lattes.cnpq.br/1861327120932777">http://lattes.cnpq.br/1861327120932777</a>. Member of the Research Group on Innovative Behavior, Stress and Work - GPCET.

Nuvea Kuhn is a professor at the Federal Farroupilha Institute. PhD student in Administration. The Federal University of Santa Maria. She is completing her doctorate in Administration. Master's degree in public policy and development. His teaching and research activities are related to topics of organizational behavior and people management. More information can be accessed at http://lattes.cnpq.br/6215814940788667. Member of the Research Group on Innovative Behavior, Stress and Work – GPCET.

Fabiane Volpato Chiapinoto is a professor in Antonio Meneghetti College. PhD in Administration, The Federal University of Santa Maria. Develops research organizational behavior and behavioral disorders. More details can be found at http://lattes.cnpq.br/709405268399352. Member of the Research Group on Innovative Behavior, Stress and Work – GPCET.

Mauren Pimentel Lima is coordinator and professor of the nursing program at Sobresp College. She is PhD in nursing with a focus on health and work management. The Federal University of Santa Maria. Has teaching experience in undergraduate programs in nursing, administration, and physiotherapy. She is also a researcher in behavioral diseases, occupational health, work, and management. More details can be found at http://lattes.cnpq.br/55 51508735310707. Member of the Research Group on Innovative Behavior, Stress and Work – GPCET.

#### 1. Introduction

The constant use of technology during the remote teaching process in the context of the COVID-19 pandemic increased the technostress and anxiety index of various higher education students (Xiao et al., 2020; Essel et al., 2021; Oladele et al., 2022; Sharma &

Gupta, 2023). Studies, such as the one conducted by Alvarez-Risco et al. (2021) in Peru, have demonstrated that technostress contributes to the exhaustion experienced by university students.

Technostress arises from an individual's constant exposure to technology, and this condition was exacerbated by the COVID-19 pandemic for university students, given their intensive use and reliance on digital devices and resources (Upadhyaya & Vrinda, 2021). For Clark and Kalin (1996), technostress is associated with individuals' difficulties adapting to technological changes. In this context, the relationships between technology, stress, and mental health are particularly noteworthy (Dragano & Lunau, 2020).

Furthermore, insecurity regarding the use of technology often leads students to believe that their knowledge is insufficient. This perception triggers technological insecurity and fosters a feeling of being threatened (Wang et al., 2020; Upadhyaya & Vrinda, 2021; Weldon et al., 2021; Limbu & Pham, 2023). A study carried out in Ghana by Essel et al. (2021) demonstrated the adverse effects of technostress on academic performance, showing that technostress not only negatively impacts academic performance but also contributes to increased school dropout rates and a lack of attention to academic tasks. Torales et al. (2022) empirically confirmed significant associations between technostress, anxiety, and depression in Paraguayan university students, whereas Deng et al. (2021) also confirmed a higher prevalence of depressive and anxiety symptoms during the pandemic.

The restrictive measures and social isolation imposed by the COVID-19 pandemic have significantly impacted the mental health of the general population, particularly among students; this period has seen a heightened focus on anxiety disorder (Huang & Zhao, 2020; Mohammadi & Shahyad, 2020; Stein, 2020). Anxiety disorders are relatively common, affecting 22% of patients who report anxiety-related issues. Despite its prevalence, it remains one of the least treated disorders, largely due to a limited understanding of its underlying pathophysiology (Li et al., 2020; Wittchen, 2002).

During the COVID-19 pandemic, researchers reported a higher prevalence of anxiety disorders among university students (Muzaffar et al., 2022; Brunett et al., 2023). For instance, Muzaffar et al. (2022) investigated university students from Bangladesh and confirmed that women are 2.21 times more likely to develop anxiety disorders than men. Cao et al. (2020) showed the impact on the mental health of university students during the pandemic and found that 0.9% of the 7,143 survey respondents had a severe anxiety disorder, which was aggravated in cases where they had infected acquaintances and when there were delays in their academic activities. Hossain et al. (2020) added that exposure to social and electronic media contributed to increasing anxiety disorder since the constant search for information and increasingly unfavourable results regarding the numbers of infected and diseased have aggravated anxiety levels. Thus, the population, especially students, became more dependent on technology for their daily and academic activities, increasing anxious states given the need to manage and reconcile conflicts, time management, work, studies, and family, generating the so-called technostress (Olasina & Kheswa, 2021; Galvin et al., 2022). In emerging countries such as Brazil, the pandemic negatively affected the educational sector, especially through the cut of public resources and the dropout of higher education students, consequently impacting their lives, routine, and mental health (Arenas et al., 2021; Feter et al., 2021; Woicolesco et al., 2022). Given the above, this article aims to investigate the relationship between technostress and anxiety disorder in Brazilian public higher education students during the COVID-19 pandemic.

This study is relevant given the lack of research on technostress, particularly in higher education students (Penado Abilleira et al., 2020). Furthermore, the prevalence of technostress tends to lower productivity and increase academic dropout rates (Upadhyaya & Vrinda, 2021). Moreover, this article contributes to decision-making by educational system managers, especially in periods of instability and crisis, as it is necessary to review strategic guidelines for higher education due to the likely negative implications caused by technostress in anxiety disorder during the pandemic. De Godoy et al. (2021) emphasized the need to address the impact on students' mental health due to the sudden shift to remote work.

The present study is organized as follows. Section 2 presents technostress and anxiety disorder, followed by the methodological procedures and steps in Section 3. Section 4 presents the results and discussions based on the analyses performed, and lastly, the final considerations in Section 5, which highlights the main findings, limitations, and suggestions for future studies.

#### 2. Theoretical framework

#### 2.1. Technostress and anxiety disorder

The formal definition of technostress emerged in the 1980s with the release of a book of the same title (Brod, 1984). The term was conceptualized as any physical and behavioral negative impact caused by the direct or indirect use of technology (Weil & Rosen, 1997). According to Torales et al. (2022, p.1063), "Technostress is a modern term referring to stress levels caused by prolonged exposure to technology." Technostress can be understood as a pathology resulting from human adaptation in conditions of scarce cognitive skills associated with using technological resources. Other definitions for such an event have also been established among experts on the subject, and, in consensus, technostress became widely accepted as a negative psychophysiological state arising from the constant use of digital technologies (Salla et al., 2022).

This condition can generate changes in psychophysiological levels, so individuals begin to assume a negative attitude when using technologies. Thus, when individuals present a psychophysiological state altered by technostress, there is a perceptual incompatibility of existing technological resources with their cognitive capabilities to use them (Salla et al., 2022). Ragu-Nathan et al. (2008) defined five factors or dimensions as causes of technostress, namely: techno-overload (the individual is forced to work more and for a longer period because of technology), techno-invasion (the individual can be reached in any place or time by technologies), techno-complexity (the effort required to learn to use technologies), techno-insecurity (the individual feels threatened with losing their job or that others are more qualified for the tasks), and techno-uncertainty (discomfort in the face of constant technological changes).

In this sense, technological overload is similar to role overload, as both imply altered or increased demands on the individual. Techno-invasion corresponds to the invasive effect of technologies in situations where people can be reached at any time, and there is a need to be constantly connected, confusing this professional context with the personal one. In turn, techno-complexity is similar to task difficulty and implies the presence of conditions that the individual considers difficult to understand technologies. It describes situations in which technology's complexity makes users feel deficient in skills and forces them to spend time and effort learning and understanding technologies

(Ragu-Nathan et al., 2008). Techno-insecurity is associated with situations where people feel threatened with losing their jobs, either because of automation or because of other people who are more proficient with technology; it is the insecurity of being unnecessary or replaced by someone more skilful. Finally, techno-uncertainty refers to contexts where continuous changes and updates disturb users, so they must constantly learn about new technologies (Ragu-Nathan et al., 2008).

Little has been done to expand the findings regarding technostress. As a result, recent surveys continue to show mixed results (Özgür, 2020; Qi, 2019). Özgür (2020) showed that, due to rapid innovation, adaptations are necessary for the strategic alignment of planning in the education sector. The overload of teaching work caused by information and communication technologies can influence technostress development. Qi (2019) reported that individuals' activity can influence the results. Thus, the use of technology by university students does not significantly influence technostress, although the authors emphasized that university students are digital natives, unlike most other workers.

Anxiety states can be diagnosed in different situations, including generalized anxiety disorder (GAD) (Martin, 2003). This condition is characterized by persistent and excessive concern with different experiences and projections of future scenarios, in which individuals find it difficult to control their thoughts, especially focused on worst-case scenarios (American Psychiatric Association, 2014; Stein & Sareen, 2015; Schönhofen et al., 2020). In turn, anxiety disorder is a condition in which affected individuals tend to demonstrate intense concern in a sustained and even uncontrolled manner, much more intense than daily anxiety (Castillo et al., 2000; Lopes et al., 2020). Thus, anxiety disorder is a psychiatric disorder characterized by the excessive and uncontrollable manifestation of anxiety and worry associated with various symptoms, capable of negatively interfering with patients' quality of life (Moreno-Peral et al., 2017; Chen et al., 2020).

The experience of uncertainty and a feeling of insecurity aggravated the incidence of anxiety disorder among university students in the context of the COVID-19 pandemic and technostress (Upadhyaya & Vrinda, 2021; Muzaffar et al., 2022; Torales et al., 2022; Galvin et al., 2022; Brunett et al., 2023). Fawaz and Samaha (2021) noted that technostress is recurrent and associated with psychological and behavioral disorders, such as anxiety disorder. Positive associations between techno-overload, work-home conflict anxiety, and depressive symptoms were discovered by Galvin et al. (2022) with university students from Greece, Italy, and the United Kingdom. In another study, Torales et al. (2022) proved that technostress levels were significantly associated with anxiety disorder in Paraguay. Given this concerning scenario, the importance of testing the following hypotheses is perceived:

 $H_1$ : Techno-overload influences anxiety disorder.

*H*<sub>2</sub>: Techno-uncertainty influences anxiety disorder.

 $H_3$ : Techno-insecurity influences anxiety disorder.

*H*<sub>4</sub>: Techno-complexity influences anxiety disorder.

H<sub>5</sub>: Techno-invasion influences anxiety disorder.

Furthermore, the differences between genders regarding the propensity to develop both technostress and anxiety disorder have been reported in the literature, and researchers have shown the differences between genders with higher levels of technostress and anxiety (Vasiliadis et al., 2020; Penado Abilleira et al., 2021). Thus, based on the aforementioned authors, the following hypothesis may be stated:

 $H_{6a-e}$ : Gender influences the relationships between the technostress dimensions and anxiety disorder.

Ragu-Nathan et al. (2008), Dragano and Lunau (2020), and Nisafani et al. (2020) claimed that the digitization of work, as well as the high range of activities that were added through remote work, such as fast learning to use technology, can generate technostress. Other studies have demonstrated that remote work caused by COVID-19 restrictions has led to workers presenting higher levels of anxiety, poor sleep quality, and stress caused by the heavier workload (Como et al., 2020; Savolainen et al., 2021). Given these premises, the following hypothesis may be stated:

 $H_{7a-e}$ : Work influences the relationships between the technostress dimensions and anxiety disorder.

## 2.2. Hypothesis analysis of the relationship between technostress and anxiety disorder

The path model was created with the hypotheses and relationships between the dimensions proposed by the authors, following the step-by-step process proposed elsewhere (Fig. 1) (Hair et al., 2017; Lopes et al., 2020). In this model, male and female genders and (un)employed students were compared by MGA, as proposed by Nguyen-Phuoc et al. (2021). Fig. 1 presents the 15 proposed hypotheses to be confirmed or refuted by the structural model.

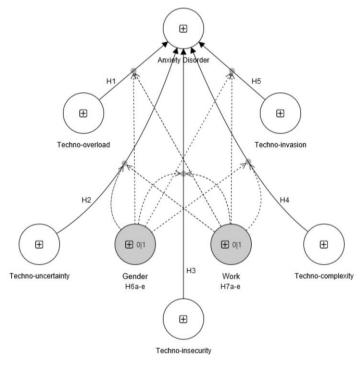


Fig. 1. Suggested measurement model

#### 3. Method

Database searches (e.g., Scopus and Web of Science) revealed a theoretical gap between themes involving anxiety disorder and technostress. To assess students' anxiety levels, we utilized the Generalized Anxiety Disorder (GAD-7) scale developed by Spitzer et al. (2006) and validated by Kroenke et al. (2007). It is a self-report instrument used to evaluate the general symptoms of anxiety described in the Diagnostic and Statistical Manual of Mental Disorders (DSM-IV), consisting of seven questions that are scored using a four-point scale ranging from 0 (never) to 3 (almost every day). The final score achieved by the GAD-7 is 0–21 points, where the higher the score, the greater the severity of the symptoms of generalized anxiety; the severity of the symptoms ranges between 0–4 points (minimal anxiety), 5–9 points (mild anxiety), 10–14 points (moderate anxiety), and 15–21 points (severe anxiety).

The instrument of Ragu-Nathan et al. (2008) was used to identify the elements that create technostress and adapt to the context and network activities. It consists of 21 questions subdivided into five dimensions: Techno-overload refers to occasions when technologies cause individuals to speed up their work and prolong their activities. Techno-invasion is how technologies make individuals rely on constant connection, with no separation between work and personal life. Techno-complexity concerns situations where the person does not feel adequate to use technologies, causing them to spend more and more time and effort acquiring technology-related knowledge. Techno-insecurity comprises occasions when individuals tend to think that they will lose their jobs to technology or other people who understand better about these new technologies. Lastly, techno-uncertainty refers to moments when constant changes and updates to technology cause individuals to become concerned since they must be constantly learning about these technologies (Ragu-Nathan et al., 2008).

The scale was originally developed and used in the workplace of information technology users (Ragu-Nathan et al., 2008). For this study, the questionnaire was adapted to survey higher education students, highlighting that the reason for using this scale was because it is a widely used scale and would best suit the higher education students researched. It should be noted that the questions were arranged on a five-point Likert scale ranging from 1 (completely disagree) to 5 (completely agree).

The population participating comprised 1981 higher education and graduate students from Brazilian public universities, where the research instruments and confidentiality and informed consent forms were sent to the respondents. This study is part of a project registered and was approved by the Ethics Committee (CAAE/CONEP no. 44261821.8.0000.5346 and no. 4,606,945). An online questionnaire was applied from March to April 2021, amid the COVID-19 pandemic, as changes in the social and educational context may have affected students' mental health in some way.

To assess the possible relationships between the dimensions of technostress and anxiety disorder, partial least squares structural equation modelling (PLS-SEM) and multigroup analysis (MGA) were used to assess the influence of gender and the existence of labor activity. The PLS-SEM was chosen as it enables one to estimate models and the relationships between the dimensions and their respective indicators based on previously established criteria, in addition to estimating the predictive path model (Ringle et al., 2014; Hair et al., 2021). The PLS-SEM algorithm was run using the SmartPLS® software (version 4.0.9.9) (Ringle et al., 2022).

Additionally, the method included confirmatory factor analysis techniques, which are suitable for predicting and relating key dimensions or identifying driving dimensions,

as well as comparing groups in pairs (Hair et al., 2017). The measurement model has five parameters ( $\beta$ 's) that connect the five exogenous dimensions to an endogenous dimension (latent variables) and the 28 indicators (observed variables), and when structured in a multigroup way, the models have 15 hypotheses, five of them comparing gender and five comparing employed and unemployed students (Hair et al., 2014).

### 4. Analysis and presentation of the results

#### 4.1. Initial analyses of mental health and sociodemographic data

This section presents the results from the instruments and analyses utilized, and Table 1 lists the data reported by the respondents.

As shown in Table 1, the gender with the greatest representation was female at 59.31%, with 40.68% male. Regarding the age group, 61.43% were 25 or younger, representing a relatively young group. As for employment status, 43.56% of respondents were employed, with 25.69% working on-site and 17.87% remotely, whereas 56.44% were not employed during the survey period.

**Table 1** Sociodemographic data (n = 1,981)

Variables		n	%
Gender	Male	806	40.68
	Female	1,175	59.31
Age (years)	≤ 25	1,217	61.43
	26-35	440	22.21
	≥ 36	324	16.36
Employment status	<b>.</b>		
Employed	On-site	509	25.69
	Remotely	354	17.87
Unemployed		1,118	56.44

#### 4.2. Structural model analysis

The algorithm programmed in SmartPLS® was configured for seven criteria; the weighting based on the path was the parameterized system, providing a value for the coefficient of explanation ( $R^2$ ) that was more expressive for the endogenous dimensions (predictive variables). The number of iterations was set to 300, representing the maximum number used to calculate PLS results. The initial weights for external indicators were set to 1.0 (Hair et al., 2017).

To reach the minimum values of the assumptions for the convergent validity of the measurement model, the following indicators were excluded: TU\_03 ( $\lambda = 0.007$ ), TIN\_02 ( $\lambda = 0.423$ ), and TIN\_04 ( $\lambda = 0.458$ ), increasing Cronbach's  $\alpha$  ( $\alpha > 0.8$ ) and the average variance extracted (AVE > 0.5). After excluding the indicators, Table 2 and Fig. 2 show the convergent validity of the model.

The evaluation of internal consistency uses Cronbach's  $\alpha$  (CA) as a traditional criterion, which is an estimate of reliability based on the intercorrelations of the observed

variables and the composite reliability (CR), which vary between 0 and 1 (Hair et al., 2017; Lopes et al., 2020). Values between 0.70 and 0.90 are considered good and efficient, while values above 0.90 are undesired (especially above 0.95) as they may indicate that the respondents may have redundancy in their answers. In the case of Table 2, the minimum values for  $\alpha$  and CR were 0.808 and the maximum was 0.941. For the authors, AVE > 0.50 indicates that, on average, the dimension explains over half of the variance of their indicators. In Table 2, the minimum value was 0.588.

Table 2
Internal consistency measures and convergent validity of the model

Latent variables	CA	CR	AVE
Anxiety disorder	0.927	0.941	0.675
Techno-complexity	0.897	0.928	0.761
Techno-insecurity	0.844	0.808	0.588
Techno-invasion	0.824	0.883	0.638
Techno-overload	0.878	0.912	0.669
Techno-uncertainty	0.844	0.849	0.729

Note. SmartPLS® software v. 4.0.9.9 (Ringle et al., 2022)

Fig. 2 presents the initial model, the value of the factor loadings, and the final AVE values.

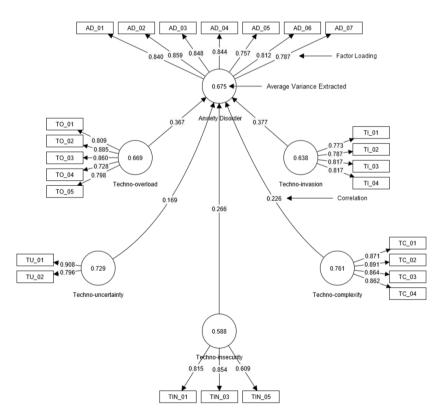


Fig. 2. Proposed model, factor loadings, correlation, and AVE values

The path model shows the cross-factor loadings, the correlation of indicators with their respective dimensions, the structural coefficients between the dimensions, and the AVE (Fig. 2) (Hair et al., 2017; Lopes et al., 2020). Next, the convergent validity of the model was evaluated using the two most traditional and efficient techniques to analyze the convergent validity: the Fornell-Larcker (FL) and Heterotrait-Monotrait (HTMT) ratio criterion (Fornell & Larcker, 1981), which compares the AVE values of each dimension with the Pearson's correlation matrix values between the dimensions. The square roots of the AVE must be greater than the correlations between the dimensions and the HTMT, being more efficient than FL as it may not identify a possible discriminant validity of the model (Hair et al., 2017; Lopes et al., 2020). Table 3 presents the comparative values for correlation and AVE root and the HTMT ratio using the bootstrapping method for 5,000 subsamples.

Table 3 demonstrates that the proposed model meets the FL criterion since the square root values of the AVE of the dimensions are greater than the values of the correlation matrix. As for the HTMT ratio, the upper limit of the 95% confidence interval results is below 1.00, indicating a possible discriminant validity of the model.

Table 3
Discriminant validity analysis using the Fornell-Larcker and Heterotrait-monotrait ratio for the model

T	/AXTD	Pearson's correlation matrix					
Latent variables	√AVE	<sup>'</sup> E 1	2	3	4	5	6
Anxiety disorder (1)	0.822	1.000					
Techno-complexity (2)	0.872	0.226	1.000				
Techno-insecurity (3)	0.767	0.266	0.745	1.000			
Techno-invasion (4)	0.799	0.377	0.452	0.453	1.000		
Techno-overload (5)	0.818	0.367	0.429	0.437	0.688	1.000	
Techno-uncertainty (6)	0.854	0.169	0.229	0.288	0.278	0.262	1.000
			Up	per Limit	(HTMT)97.	5%	
Techno-complexity (2)		0.324					
Techno-insecurity (3)		0.451	0.977				
Techno-invasion (4)		0.479	0.556	0.659			
Techno-overload (5)		0.487	0.518	0.624	0.840		
Techno-uncertainty (6)		0.223	0.349	0.512	0.438	0.410	

Note. Heterotrait-monotrait ratio: HTMT; anxiety disorder: AD; techno-complexity: TC; techno-insecurity: TIN; techno-invasion: TI; techno-overload: TO; techno-uncertainty: TU

With regard to Table 4, the model was evaluated for its structural validity, allowing it to be evaluated for its predictive capacity. The systematic approach to evaluate the structural model began by analysing the multicollinearity between the exogenous and endogenous (predictive) dimensions. This is typically evaluated by the variance inflation factor, which must be less than 5, indicating the non-existence of strong correlations between the dimensions (Hair et al., 2017).

Another measure is the explanation coefficient ( $R^2$ ), which is the measure of the predictive capacity of the structural model. The values are classified as having weak ( $0.02 \le R^2 \le 0.075$ ) moderate ( $0.075 < R^2 \le 0.19$ ), and strong effect ( $R^2 > 0.19$ ), as recommended by Lopes et al. (2020) and adapted from Cohen et al. (1998). The model was then evaluated for its effects ( $f^2$ ) and confirmed by the bootstrapping method. The

effects between dimensions can be classified as small  $(0.02 \le f^2 \le 0.075)$ , medium  $(0.075 < f^2 \le 0.225)$ , and large  $(f^2 > 0.025)$ . This classification was proposed by Lopes et al. (2020) and adapted from Cohen et al. (1998).

Finally, the model was evaluated for its predictive relevance  $(Q^2)$ . According to Hair et al. (2017), the  $Q^2$  values estimated by the blindfolding process represent a measure of how well the path model can predict the originally observed values, and this value, related to the endogenous dimension, should be greater than zero.

**Table 4** Variance inflation factor values and the  $R^2$ ,  $f^2$  and  $Q^2$  effect for the model

E	Anxiety disor	rder
Exogenous dimension	Variance Inflation Factor	$f^2$ ( $p$ -value)
Techno-complexity	2.343	0.001 (0.545)
Techno-insecurity	2.402	0.015 (0.010)
Techno-invasion	2.052	0.017 (0.008)
Techno-overload	1.989	0.036 (0.000)
Techno-uncertainty	1.129	0.001 (0.669)
	$R^2$ (p-value)	0.199 (0.000)
	$Q^2$	0.138

Table 4 shows that techno-complexity and techno-uncertainty have a small and insignificant effect on the anxiety disorder dimension, which may affect the significance of the relationship (hypotheses) between these dimensions. As for the other significant effects, techno-insecurity and techno-invasion have a medium effect on the anxiety disorder dimension, and techno-overload has a large effect. As for the explanation coefficient, the model has a strong effect ( $R^2 > 0.19$ ) and predictive relevance above zero.

Table 5 shows the values of the relationships between the exogenous dimensions and the predictive dimension of anxiety disorder, considering the structural coefficient value  $(\beta)$ , t-statistics, and p-values resulting from the evaluation of the hypotheses proposed in the model.

**Table 5**Results of the hypotheses of the model

	Hypotheses	β	t-statistic	<i>p</i> -value	Result
$H_1$	Techno-overload influences anxiety disorder	0.238	8.103	0.000	Accepted
$H_2$	Techno-uncertainty influences anxiety disorder	-0.022	0.991	0.322	Refuted
$H_3$	Techno-insecurity influences anxiety disorder	0.167	5.316	0.000	Accepted
$H_4$	Techno-complexity influences anxiety disorder	-0.040	1.329	0.184	Refuted
$H_5$	Techno-invasion influences anxiety disorder	0.167	5.477	0.000	Accepted

As one can observe in the effect values  $(f^2)$  in Table 5, Hypotheses 2 and 4 were refuted since the  $\beta$  values were not statistically significant (p < 0.05). In contrast, Hypotheses 1, 3, and 5 presented significant  $\beta$  values and were therefore confirmed. A comparative analysis was then conducted between genders (female n = 1,175; male n = 806) and between groups of individuals employed (n = 863) and unemployed (n = 1,118). Evidence has shown that women are more likely to develop technostress as students in the initial semesters of higher education courses (Wang et al., 2020; Lischer et al., 2022; Upadhyaya & Vrinda, 2021). In the following analysis, the results of the moderating

effects of gender and functional category using MGA were presented; MGA is used to statistically understand the significant differences between two groups (male and female participants) and the categories (female/male and (un)employed) in relation to technostress and anxiety disorder. Before performing the MGA, the measurement invariance of composite models was tested using the three-step procedure (Henseler et al., 2016). Nguyen-Phuoc et al. (2021) suggested three steps, namely Step 1) configural invariance assessment, Step 2) establishment of compositional invariance assessment, and Step 3) assessment of equal means and variances (Tables 6a and 6b).

**Table 6a**Results of invariance measurement testing using permutations (Steps 1 and 2)

	Step 1 Configural invariance		Partial measurement			
Dim.	(same algorithm for both groups)	Original correlation			alue Y-N	invariance established
AD	Yes	1.000	[1.000; 1.000]	0.596	0.762	Yes
TC	Yes	1.000	[0.998; 1.000]	0.661	0.177	Yes
TIN	Yes	0.997	[0.991; 1.000]	0.251	0.473	Yes
TI	Yes	1.000	[0.998; 1.000]	0.925	0.782	Yes
TO	Yes	0.999	[0.997; 1.000]	0.199	0.231	Yes
TU	Yes	0.994	[0.990; 1.000]	0.434	0.128	Yes

**Table 6b**Results of invariance measurement testing using permutations (Step 3)

Dim.		Step 3 - part 1 Mean original difference				Step 3 - part 2 Variance original difference			
	(F-M)	CI	p	Equal	(F-M)	CI	p	Equal	invariance established
AD	0.054	[-0.085; 0.086]	0.272	Yes	-0.077	[-0.096; 0.105]	0.363	Yes	Yes
TC	0.058	[-0.090; 0.093]	0.267	Yes	0.035	[-0.108; 0.098]	0.520	Yes	Yes
TIN	0.094	[-0.091; 0.090]	0.133	Yes	0.069	[-0.095; 0.103]	0.380	Yes	Yes
TI	0.082	[-0.083; 0.088]	0.126	Yes	-0.031	[-0.105; 0.107]	0.515	Yes	Yes
TO	0.074	[-0.090; 0.080]	0.109	Yes	-0.036	[-0.116; 0.121]	0.505	Yes	Yes
TU	0.050	[-0.086; 0.087]	0.274	Yes	-0.058	[-0.135; 0.140]	0.426	Yes	Yes
	(Y-N)	CI	p	Equal	(Y-N)	CI	p	Equal	
AD	-0.084	[-0.089; 0.094]	0.108	Yes	0.090	[-0.094; 0.127]	0.170	Yes	Yes
TC	-0.002	[-0.088; 0.096]	0.964	Yes	0.055	[-0.112; 0.113]	0.323	Yes	Yes
TIN	-0.063	[-0.063; 0.088]	0.172	Yes	0.038	[-0.104; 0.099]	0.474	Yes	Yes
TI	0.066	[-0.066; 0.087]	0.147	Yes	0.053	[-0.088; 0.094]	0.312	Yes	Yes
TO	0.097	[-0.089; 0.086]	0.112	Yes	0.056	[-0.122; 0.119]	0.345	Yes	Yes
TU	0.028	[-0.099; 0.087]	0.563	Yes	0.095	[-0.140; 0.135]	0.180	Yes	Yes

Note. F-M: female-male; Y-N: yes-no; confidence interval: CI; anxiety disorder: AD; techno-complexity: TC; techno-insecurity: TIN; techno-invasion: TI; techno-overload: TO; techno-uncertainty: TU

The MGA results are presented in Tables 7a and 7b. Both methods were used: Henseler's MGA test (the non-parametric method) and the permutation test. In Henseler's MGA and permutation test, a p-value below 0.05 demonstrates significant differences between specific path coefficients across two groups at a significance level of 5%.

**Table 7a**Multigroup analysis results: female (F) vs. male (M)

II Dalatianahia		PC	<i>p</i> -value (di	fference)	Dogult
Hyp.	Relationship	(F-M)	Henseler's test	Permutation test	Result
H <sub>6a</sub>	$TO \rightarrow AD$	0.052	0.400	0.391	No/No
$H_{6b}$	$\mathrm{TU} \to \mathrm{AD}$	-0.038	0.404	0.399	No/No
$H_{6c}$	$TIN \to AD$	0.173	0.008	0.007	Yes/Yes
$H_{6d}$	$TC \rightarrow AD$	-0.123	0.045	0.048	Yes/Yes
H <sub>6e</sub>	$TI \rightarrow AD$	-0.100	0.108	0.109	No/No

Note. Path coefficients: PC; anxiety disorder: AD; techno-complexity: TC; techno-insecurity: TIN; techno-invasion: TI; techno-overload: TO; techno-uncertainty: TU

**Table 7b**Multigroup analysis results: employed (Y) vs. unemployed (N)

Цип	Dalationship	PC	<i>p</i> -value (difference)				
Нур.	Relationship	(Y-N)	Henseler's test	Permutation test	Result		
H <sub>7a</sub>	$TO \rightarrow AD$	0.137	0.020	0.020	Yes/Yes		
$H_{7b}$	$\mathrm{TU} \to \mathrm{AD}$	0.077	0.102	0.109	No/No		
H <sub>7c</sub>	$TIN \to AD$	0.037	0.559	0.566	No/No		
$H_{7d}$	$TC \rightarrow AD$	0.020	0.746	0.771	No/No		
H <sub>7e</sub>	$TI \rightarrow AD$	-0.142	0.019	0.023	Yes/Yes		

Gender was shown to influence the relationship between techno-insecurity and anxiety disorder ( $H_{6c}$ ) and the relationship between techno-complexity and anxiety disorder ( $H_{6d}$ ); it is important to note that, in the general model, Hypothesis  $H_{6d}$ —which is equivalent to  $H_4$ —was not statistically significant (Table 7a). Employment status was also found to influence the relationship between techno-overload and anxiety disorder ( $H_{7a}$ ) and techno-invasion and anxiety disorder ( $H_{7e}$ ) (Table 7b). Fig. 3 and Table 8 summarize the findings of the relationships and comparative analyses and present the final structural model.

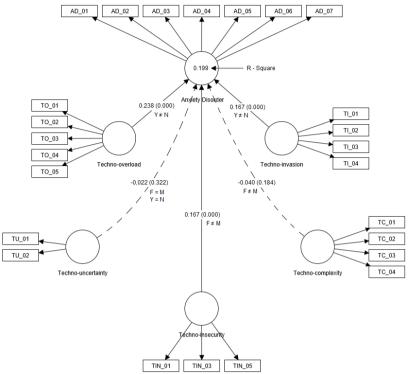
By analyzing Table 8, one can observe that women and students who are unemployed have the same structural coefficients as the general model (i.e., anxiety disorder is related to techno-overload, techno-insecurity, and techno-invasion). In contrast, the men had the same structural coefficients as employed students (i.e., anxiety disorder is related to techno-overload and techno-invasion).

 Table 8

 Final path diagram for structural equations of the model

Endogenous dimensions	=	Exogenous dimensions	+	Error
ADgeneral	=	0.238 TO + 0.167 TIN + 0.167 TI	+	$\epsilon_{ ext{AD}}$
$\mathrm{AD}_{\mathrm{female}}$	=	0.240  TO + 0.232  TIN + 0.134  TI	+	$\epsilon_{ m ADfemale}$
$AD_{male}$	=	0.188  TO + 0.234  TI	+	$\epsilon_{ m ADmale}$
$\mathrm{AD}_{\mathrm{employed}}$	=	0.322  TO + 0.179  TIN	+	$\epsilon_{ m ADemployed}$
$AD_{unemployed}$	=	0.185  TO + 0.142  TIN + 0.228  TI	+	$\epsilon_{\rm ADunemployed}$

Note. Anxiety disorder: AD; techno-complexity: TC; techno-insecurity: TIN; techno-invasion: TI; techno-overload: TO; techno-uncertainty: TU



**Fig. 3.** The final measurement of the multigroup model *Note*. Employed: Y; Unemployed: N; Female: F; Male: M

#### 5. Discussion of the results

The rapid changes made to online teaching in education institutions due to the COVID-19 pandemic directly influenced the levels of anxiety, depression, and stress in university students (Fawaz & Samaha, 2021). Our results demonstrated that techno-overload influences anxiety disorder, confirming Hypothesis  $H_1$ . Hence, the study conducted by Fawaz and Samaha (2021) with Lebanese university students during the pandemic context corroborated the confirmation by demonstrating that the intensive use of technology is mainly due to an excessive workload and has influenced anxiety disorders. Furthermore, Galvin et al. (2022) also helped to confirm Hypothesis  $H_1$ , as it demonstrated that techno-overload is directly associated with higher anxiety levels. Furthermore, there was no difference when considering the analysis according to gender, although separate analyses between employed and unemployed individuals revealed a difference, confirming Hypothesis  $H_{7a}$ .

As for Hypothesis  $H_2$ , no significant relationship of influence was found between techno-uncertainty and anxiety disorder, so  $H_2$  was rejected (i.e., technostress does not influence anxiety disorder). This finding differs from Califf and Brooks (2020), who demonstrated the influence of techno-uncertainty on the existence of burnout. However, the hypothesis was refuted in the sample studied and associated with anxiety disorders. Hypothesis  $H_3$  (techno-insecurity influences anxiety disorder) was accepted. As far as higher education is concerned, techno-insecurity may suggest a different development from the work environment. In the case of academics, it is characterized by the threat of

peers having more technological skills and, therefore, performing activities better. In addition, frequent updating generates uncertainty in students (Upadhyaya & Vrinda, 2021).

Nonetheless, it is common for students to feel insecure about their peers' performance. Upadhyaya and Vrinda (2021) pointed out that peer pressure overlaps with insecurity regarding the need for updating. There was no difference in the hypothesis in the analysis regarding whether people were employed. However, this was the only hypothesis that demonstrated a significant difference in the gender MGA, which confirmed Hypothesis H<sub>6c</sub> and corroborated Vasiliadis et al. (2020), Penado Abileira et al. (2021), and Muzaffar et al. (2022). Unlike what was expected, no significant relationship of influence was found between technocomplexity and anxiety disorder; therefore, H<sub>4</sub> was refuted. Qi (2019) mentioned that students are more immersed in technology, not having any difficulties to the point that it can affect the construct of anxiety disorder.

Our proposition that techno-invasion influences anxiety disorder was accepted. The result demonstrated for Hypothesis H<sub>5</sub> corroborates Diller et al. (2016), who demonstrated that the techno-invasion dimension is related to emotional exhaustion and stress. Moreover, Torales et al. (2022) also showed a significant influence between technostress and anxiety disorder. Techno-invasion is perceived when technology invades students' personal lives, influencing their productivity (Upadhyaya & Vrinda, 2021). Hypothesis H5 is also corroborated by other studies, including Oladosu et al. (2020) and Molino et al. (2020), who demonstrated that techno-invasion increases work-family conflict rates, mainly due to the constant influence of technology on the individual's private life, thereby leading to possible situations of stress, anxiety, and depression (Zainal Badri & Wan Mohd Yunus, 2022). When related to gender, there was no difference since the hypothesis was rejected in this context (Torales et al., 2022). However, when one considers the possibility of an individual being employed, the hypothesis is influenced, thus confirming Hypothesis H<sub>7e</sub>.

Researchers have already recommended that the mental health of university students should be monitored, especially in exceptional contexts such as a pandemic (Cao et al., 2020). When we investigated the relationship between technostress and anxiety disorder in Brazilian public higher education students during the COVID-19 pandemic, we highlighted important aspects that influenced mental health, especially by demonstrating the main dimensions of this psychological state and its influence on anxiety. Our findings showed that techno-overload, techno-insecurity, and techno-invasion influenced anxiety disorder for the participating students.

Regarding the MGA, we found that Hypothesis  $H_3$  (techno-insecurity influences anxiety disorder) was influenced by gender ( $H_{6c}$ ). Despite  $H_4$  being refuted, a difference was found in the result when gender was considered, with  $H_{6d}$  being accepted and leading to the conclusion that gender influenced the proposition that techno-complexity influences anxiety disorder. Our findings raise important considerations in favor of promoting the mental health and well-being of higher education students, particularly given the negative influence of excessive technology on anxiety disorder for Brazilian higher education students (Peloso et al., 2020; Alves et al., 2021; Pereira et al., 2021). Using MGA, employed (Y) vs. unemployed (N), Hypothesis H7a and H7e were accepted.

Faced with various challenges that have systematically affected educational systems in multiple countries, the situation in Brazil has been particularly difficult. Until recently, a lack of technological infrastructure has forced many students to quickly adapt to new circumstances, which often meant purchasing new equipment and adjusting to a different way of learning. Additionally, specific resources mandated by federal and state

laws were required for this transition. This was especially true for students living in more remote areas who did not have access to the necessary equipment, a stable internet connection, or the financial means to make these adjustments. Ultimately, these challenges may have exacerbated symptoms of anxiety and technostress (Brasil, 2022a; Brasil, 2022b; Schuch et al., 2023).

#### 6. Conclusion, limitations, and suggestions for future research

This study aimed to evaluate the relationship between technostress and anxiety disorder in Brazilian public higher education students during the COVID-19 pandemic. The changes caused by the pandemic have impacted the mental health of the population, especially students, as confirmed by the responses of 1,981 Brazilian higher education students and aided by the theory addressing the themes in question. The study also sought to answer the research question: what is the relationship between technostress and anxiety disorder in Brazilian public higher education students during the COVID-19 pandemic? To begin, relationships between the analyzed constructs were found, as out of the five hypotheses regarding the relationships between the themes, only two were refuted (H2: techno-uncertainty influences anxiety disorder; H<sub>4</sub>: techno-complexity influences anxiety disorder), demonstrating that uncertainty regarding the use of technologies does not influence students' anxiety. This can be explained by Qi (2019), who claimed that university students are digital natives, unlike most other workers.

As for the relationships of the analyses using the multigroup model, five hypotheses considered gender ( $H_{6a-e}$ ), of which, according to the analysis, only technoinsecurity ( $H_{6c}$ ) and techno-complexity ( $H_{6d}$ ) were influenced by gender and had a relationship with anxiety disorder. Upadhyaya and Vrinda (2021) reported higher levels of technostress among female students than their male counterparts. However, gender was not found to influence the population of this study. The last analysis verified the relationship of the constructs, as mediated by the employment status, demonstrating that only Hypotheses  $H_{7a}$  and  $H_{7e}$  had an influence, since the latter had an inverse relationship given it has negative path coefficients.

This study is relevant because the changes that occurred due to the pandemic influenced the population's health, as the entire educational system had to shift quickly to remote education without training or prior preparation. Consequently, analyzing whether technostress influences students' anxiety disorder is essential, as planning is necessary, and the methods utilized must be rethought to avoid illnesses caused by excessive virtual activities. With regard to theoretical implications, this study provides information that helps develop and understand students' mental health in atypical situations, thereby contributing to the literature on technostress and anxiety disorder development.

As for the practical implications, this study provides valuable data for public policymakers and education systems by shedding more light on the concerning reality of students' mental health in terms of remote workload. Indeed, the results can be taken into account to reduce the complexity of integrating students with online platforms, making the virtual environment more attractive and activities more comfortable for students. This is important because the prevalence of technostress tends to reduce productivity and increase academic evasion.

Lastly, interpretations of these results are subject to certain limitations. For instance, this study was conducted only with university students from public universities.

Hence, future studies can seek to investigate and compare private education students, university professors, and civil servants.

#### **Author Statement**

The authors declare that there is no conflict of interest.

#### Acknowledgements

This study was supported by the following Brazilian research agencies: Conselho Nacional de Desenvolvimento Científico e Tecnológico (CNPq), Coordenação de Aperfeiçoamento de Pessoal de Nível Superior (CAPES) and Fundação de Amparo à Pesquisa do Estado do RS (FAPERGS). We would also like to thank ATLAS Assessoria Linguística for language editing.

#### **ORCID**

Luis Felipe Días Lopes https://orcid.org/0000-0002-2438-0226

Deoclécio Junior Cardoso da Silva https://orcid.org/0000-0002-2395-2878

*Nuvea Kuhn* https://orcid.org/0000-0002-7018-6088

Fabiane Volpato Chiapinoto (10) https://orcid.org/0000-0001-6114-4479

Mauren Pimentel Lima https://orcid.org/0000-0002-0215-1190

#### References

Alvarez-Risco, A., Del-Aguila-Arcentales, S., Yáñez, J. A., Rosen, M. A., & Mejia, C. R. (2021). Influence of technostress on academic performance of university medicine students in peru during the COVID-19 pandemic. *Sustainability*, *13*(16): 8949. https://doi.org/10.3390/su13168949

Alves, J. V. D. S., Paula, W. D., Netto, P. R. R., Godman, B., Nascimento, R. C. R. M. D., & Coura-Vital, W. (2021). Prevalence and factors associated with anxiety among university students of health sciences in brazil: Findings and implications. *Jornal Brasileiro de Psiquiatria*, 70(2), 99–107. <a href="https://doi.org/10.1590/0047-2085000000322">https://doi.org/10.1590/0047-2085000000322</a>

American Psychiatric Association. (2014). Manual diagnóstico e estatístico de transtornos mentais. Artmed.

Arenas, D. L., Viduani, A. C., Bassols, A. M. S., & Hauck, S. (2021). Peer support intervention as a tool to address college students' mental health amidst the COVID-19 pandemic. *International Journal of Social Psychiatry*, 67(3), 301–302. <a href="https://doi.org/10.1177/0020764020954468">https://doi.org/10.1177/0020764020954468</a>

Brasil. (2022a). Instituto nacional de estudos e pesquisas educacionais anísio teixeira. Censo da educação superior 2020: Notas estatísticas. Inep.

Brasil. (2022b). Instituto nacional de estudos e pesquisas educacionais anísio teixeira. Relatório de pesquisa: "Resposta educacional à pandemia de COVID-19 no brasil – educação superior" – 2020. Inep.

Brod, C. (1984). Technostress: The human cost of the computer revolution. Addison-

- Wesley.
- Brunett, K. M., Kinstley, C., Howard, K., Perrotte, J., Deason, R., & Cordaro, M. (2023). Generalized anxiety disorder in college students during the COVID-19 pandemic: The importance of screening and early detection during traumatic stressor events. *Journal of College Student Psychotherapy*. https://doi.org/10.1080/87568225.2023.2191880
- Califf, C. B., & Brooks, S. (2020). An empirical study of techno-stressors, literacy facilitation, burnout, and turnover intention as experienced by K-12 teachers. *Computers* & *Education*, 157: 103971. https://doi.org/10.1016/j.compedu.2020.103971
- Cao, W., Fang, Z., Hou, G., Han, M., Xu, X., Dong, J., & Zheng, J. (2020). The psychological impact of the COVID-19 epidemic on college students in China. *Psychiatry Research*, 287: 112934. https://doi.org/10.1016/j.psychres.2020.112934
- Castillo, A. R. G., Recondo, R., Asbahr, F. R., & Manfro, G. G. (2000). Transtornos de ansiedade. *Revista Brasileira de Psiquiatria*, 22(suppl 2), 20–23. https://doi.org/10.1590/S1516-44462000000600006
- Chen, P., Zhu, H., Ning, Y., Yin, D., & Jia, H. (2020). Efficacy and safety of shu-ganqing-re formula for generalized anxiety disorder: Study protocol for a multi-center, prospective, double-blind, double-dummy, randomized controlled trial. *Trials*, 21(1): 266. https://doi.org/10.1186/s13063-020-4186-6
- Clark, K., & Kalin, S. (1996). Technostressed out? How to cope in the digital age. *Library Journal*, 121(13), 30–32.
- Cohen, N. J., Menna, R., Vallance, D. D., Barwick, M. A., Im, N., & Horodezky, N. B. (1998). Language, social cognitive processing, and behavioral characteristics of psychiatrically disturbed children with previously identified and unsuspected language impairments. The Journal of Child Psychology and Psychiatry and Allied Disciplines, 39(6), 853–864.
- Como, R., Hambley, L., & Domene, J. (2020). An exploration of work-life wellness and remote work during and beyond COVID-19. *Canadian Journal of Career Development*, 20(1), 46–56.
- De Godoy, L., Ferreira, M. G. G., & Robertson, M. M. (2021). COVID-19 and teleworking from home: Understanding new issues from a macroergonomic perspective. In *Proceedings of the 21st Congress of the International Ergonomics Association (IEA 2021)* (Vol. 219, pp. 672–679). Springer International Publishing. https://doi.org/10.1007/978-3-030-74602-5 92
- Deng, J., Zhou, F., Hou, W., Silver, Z., Wong, C. Y., Chang, O., Drakos, A., Zuo, Q. K., & Huang, E. (2021). The prevalence of depressive symptoms, anxiety symptoms and sleep disturbance in higher education students during the COVID-19 pandemic: A systematic review and meta-analysis. *Psychiatry Research*, *301*: 113863. https://doi.org/10.1016/j.psychres.2021.113863
- Diller, H., Jeffrey, S., & Fiedler, M. (2016). Searching for the silver linings of technoinvasion. Universität Passau, Wirtschaftswissenschaftliche Fakultät. Retrieved from <a href="https://www.econstor.eu/handle/10419/179471">https://www.econstor.eu/handle/10419/179471</a>
- Dragano, N., & Lunau, T. (2020). Technostress at work and mental health: Concepts and research results. *Current Opinion in Psychiatry*, 33(4), 407–413. https://doi.org/10.1097/YCO.000000000000013
- Essel, H. B., Vlachopoulos, D., Tachie-Menson, A., Johnson, E. E., & Ebeheakey, A. K. (2021). Technology-induced stress, sociodemographic factors, and association with academic achievement and productivity in ghanaian higher education during the COVID-19 pandemic. *Information*, 12(12): 497. <a href="https://doi.org/10.3390/info12120497">https://doi.org/10.3390/info12120497</a>
- Fawaz, M., & Samaha, A. (2021). E-learning: Depression, anxiety, and stress

- symptomatology among lebanese university students during COVID-19 quarantine. *Nursing Forum*, *56*(1), 52–57. https://doi.org/10.1111/nuf.12521
- Feter, N., Caputo, E. L., Doring, I. R., Leite, J. S., Cassuriaga, J., Reichert, F. F., Da Silva, M. C., Coombes, J. S., & Rombaldi, A. J. (2021). Sharp increase in depression and anxiety among brazilian adults during the COVID-19 pandemic: Findings from the PAMPA cohort. *Public Health*, *190*, 101–107. https://doi.org/10.1016/j.puhe.2020.11.013
- Fornell, C., & Larcker, D. F. (1981). Evaluating structural equation models with unobservable variables and measurement error. *Journal of Marketing Research*, 18(1), 39–50. https://doi.org/10.1177/002224378101800104
- Galvin, J., Evans, M. S., Nelson, K., Richards, G., Mavritsaki, E., Giovazolias, T., Koutra, K., Mellor, B., Zurlo, M. C., Smith, A. P., & Vallone, F. (2022). Technostress, coping, and anxious and depressive symptomatology in university students during the COVID-19 pandemic. *Europe's Journal of Psychology*, *18*(3), 302–318. https://doi.org/10.5964/ejop.4725
- Hair, J. F., Hult, G. T. M., Ringle, C. M., Sarstedt, M., Danks, N. P., & Ray, S. (2021).
  Evaluation of the structural model. In J. F. Hair, G. T. M. Hult, C. M. Ringle, M. Sarstedt, N. P. Danks, & S. Ray (Eds.), *Partial Least Squares Structural Equation Modeling (PLS-SEM) Using R* (pp. 115–138). Springer International Publishing. <a href="https://doi.org/10.1007/978-3-030-80519-7-6">https://doi.org/10.1007/978-3-030-80519-7-6</a>
- Hair, J. F., Hult, G. T. M., Ringle, C., & Sarstedt, M. (2017). A primer on partial least squares structural equation modeling (PLS-SEM). Sage Publications.
- Hair, J. F., Gabriel, M. L. D. D. S., & Patel, V. K. (2014). Modelagem de equações estruturais baseada em covariância (CB-SEM) com o AMOS: Orientações sobre a sua aplicação como uma ferramenta de pesquisa de marketing. Revista Brasileira de Marketing, 13(2), 44–55. https://doi.org/10.5585/remark.v13i2.2718
- Henseler, J., Ringle, C. M., & Sarstedt, M. (2016). Testing measurement invariance of composites using partial least squares. *International Marketing Review*, *33*(3), 405–431. https://doi.org/10.1108/IMR-09-2014-0304
- Hossain, Md. T., Ahammed, B., Chanda, S. K., Jahan, N., Ela, M. Z., & Islam, Md. N. (2020). Social and electronic media exposure and generalized anxiety disorder among people during COVID-19 outbreak in Bangladesh: A preliminary observation. *PLOS ONE*, 15(9): e0238974. <a href="https://doi.org/10.1371/journal.pone.0238974">https://doi.org/10.1371/journal.pone.0238974</a>
- Huang, Y., & Zhao, N. (2020). Generalized anxiety disorder, depressive symptoms and sleep quality during COVID-19 outbreak in China: A web-based cross-sectional survey. *Psychiatry Research*, 288: 112954. <a href="https://doi.org/10.1016/j.psychres.2020.112954">https://doi.org/10.1016/j.psychres.2020.112954</a>
- Kroenke, K., Spitzer, R. L., Williams, J. B. W., Monahan, P. O., & Löwe, B. (2007). Anxiety disorders in primary care: Prevalence, impairment, comorbidity, and detection. *Annals of Internal Medicine*, 146(5), 317–325. https://doi.org/10.7326/0003-4819-146-5-200703060-00004
- Li, J., Zhong, Y., Ma, Z., Wu, Y., Pang, M., Wang, C., Liu, N., Wang, C., & Zhang, N. (2020). Emotion reactivity-related brain network analysis in generalized anxiety disorder: A task fMRI study. *BMC Psychiatry*, 20(1): 429. https://doi.org/10.1186/s12888-020-02831-6
- Limbu, Y. B., & Pham, L. (2023). Impact of e-learning service quality on student satisfaction during the Covid-19 pandemic: A systematic review. *Knowledge Management* & *E-Learning*, 15(4), 523–538. <a href="https://doi.org/10.34105/j.kmel.2023.15.030">https://doi.org/10.34105/j.kmel.2023.15.030</a>
- Lischer, S., Safi, N., & Dickson, C. (2022). Remote learning and students' mental health during the covid-19 pandemic: A mixed-method enquiry. *PROSPECTS*, *51*(4), 589–599. https://doi.org/10.1007/s11125-020-09530-w

- Lopes, L. F. D., Chaves, B. M., Fabrício, A., Porto, A., Machado De Almeida, D., Obregon, S. L., Pimentel Lima, M., Vieira Da Silva, W., Camargo, M. E., Da Veiga, C. P., De Moura, G. L., Costa Vieira Da Silva, L. S., & Flores Costa, V. M. (2020). Analysis of well-being and anxiety among university students. *International Journal of Environmental Research and Public Health*, 17(11): 3874. https://doi.org/10.3390/ijerph17113874
- Martin, P. (2003). The epidemiology of anxiety disorders: A review. *Dialogues in Clinical Neuroscience*, 5(3), 281–298. https://doi.org/10.31887/DCNS.2003.5.3/pmartin
- Mohammadi, M. T., & Shahyad, S. (2020). Health anxiety during viral contagious diseases and COVID-19 outbreak: Narrative review. *Journal of Military Medicine*, 22(6), 623–631. https://doi.org/10.30491/JMM.22.6.623
- Molino, M., Ingusci, E., Signore, F., Manuti, A., Giancaspro, M. L., Russo, V., Zito, M., & Cortese, C. G. (2020). Wellbeing costs of technology use during covid-19 remote working: An investigation using the italian translation of the technostress creators scale. Sustainability, 12(15): 5911. <a href="https://doi.org/10.3390/su12155911">https://doi.org/10.3390/su12155911</a>
- Moreno-Peral, P., Conejo-Cerón, S., Rubio-Valera, M., Fernández, A., Navas-Campaña, D., Rodríguez-Morejón, A., Motrico, E., Rigabert, A., Luna, J. D. D., Martín-Pérez, C., Rodríguez-Bayón, A., Ballesta-Rodríguez, M. I., Luciano, J. V., & Bellón, J. Á. (2017). Effectiveness of psychological and/or educational interventions in the prevention of anxiety: A systematic review, meta-analysis, and meta-regression. *JAMA Psychiatry*, 74(10), 1021–1029. https://doi.org/10.1001/jamapsychiatry.2017.2509
- Muzaffar, R., Koly, K. N., Choudhury, S., Biswas, M. A. A. J., Kader, S. B., Abdullah, R., Kawser, U., Hasan, M. T., Williams, D., Chowdhury, A. B., & Ahmed, H. U. (2022). Generalized anxiety disorder among bangladeshi university students during COVID-19 pandemic: Gender specific findings from a cross-sectional study. *Discover Mental Health*, 2(1): 3. https://doi.org/10.1007/s44192-022-00005-2
- Nguyen-Phuoc, D. Q., Phuong Tran, A. T., Nguyen, T. V., Le, P. T., & Su, D. N. (2021). Investigating the complexity of perceived service quality and perceived safety and security in building loyalty among bus passengers in Vietnam A PLS-SEM approach. *Transport Policy*, 101, 162–173. <a href="https://doi.org/10.1016/j.tranpol.2020.12.010">https://doi.org/10.1016/j.tranpol.2020.12.010</a>
- Nisafani, A. S., Kiely, G., & Mahony, C. (2020). Workers' technostress: A review of its causes, strains, inhibitors, and impacts. *Journal of Decision Systems*, 29(sup1), 243–258. https://doi.org/10.1080/12460125.2020.1796286
- Oladele, H. O., Opele, J. K., Avwioro, T. O., Afolabi, A. O., & Awotorebo, O. T. (2022). The perception and attitude of nursing students towards online learning during the Covid-19 lockdown in South West Nigeria. *Knowledge Management & E-Learning*, 14(1), 30–45. https://doi.org/10.34105/j.kmel.2022.14.003
- Oladosu, K. K., Alasan, N. J., Ibironke, E. S., Ajani, H. A., & Jimoh, T. A. (2020). Learning with smart devices: Influence of technostress on undergraduate students' learning at University of Ilorin, Nigeria. *International Journal of Education and Development Using Information and Communication Technology*, 16(2), 40–47.
- Olasina, G., & Kheswa, S. (2021). Exploring the factors of excessive smartphone use by undergraduate students. *Knowledge Management & E-Learning*, 13(1), 118–141. <a href="https://doi.org/10.34105/j.kmel.2021.13.007">https://doi.org/10.34105/j.kmel.2021.13.007</a>
- Özgür, H. (2020). Relationships between teachers' technostress, technological pedagogical content knowledge (TPACK), school support and demographic variables: A structural equation modeling. *Computers in Human Behavior*, 112: 106468. <a href="https://doi.org/10.1016/j.chb.2020.106468">https://doi.org/10.1016/j.chb.2020.106468</a>

- Peloso, R. M., Ferruzzi, F., Mori, A. A., Camacho, D. P., Franzin, L. C. D. S., Margioto Teston, A. P., & Freitas, K. M. S. (2020). Notes from the field: Concerns of health-related higher education students in brazil pertaining to distance learning during the coronavirus pandemic. *Evaluation & the Health Professions*, 43(3), 201–203. https://doi.org/10.1177/0163278720939302
- Penado Abilleira, M., Rodicio-García, M. L., Ríos-de-Deus, M. P., & Mosquera-González, M. J. (2020). Technostress in Spanish university students: Validation of a measurement scale. *Frontiers in Psychology*, 11: 582317. https://doi.org/10.3389/fpsyg.2020.582317
- Penado Abilleira, M., Rodicio-García, M.-L., Ríos-de Deus, M. P., & Mosquera-González, M. J. (2021). Technostress in spanish university teachers during the COVID-19 pandemic. *Frontiers in Psychology*, 12: 617650. https://doi.org/10.3389/fpsyg.2021.617650
- Pereira, M. M., Soares, E. D. M., Fonseca, J. G. A., Moreira, J. D. O., & Santos, L. P. R. (2021). Mental health of Brazilian university students during the Covid-19. *Psicologia - Teoria e Prática*, 23(3), 1–20. <a href="https://doi.org/10.5935/1980-6906/ePTPPE13941">https://doi.org/10.5935/1980-6906/ePTPPE13941</a>
- Qi, C. (2019). A double-edged sword? Exploring the impact of students' academic usage of mobile devices on technostress and academic performance. *Behaviour & Information Technology*, 38(12), 1337–1354. https://doi.org/10.1080/0144929X.2019.1585476
- Ragu-Nathan, T. S., Tarafdar, M., Ragu-Nathan, B. S., & Tu, Q. (2008). The consequences of technostress for end users in organizations: Conceptual development and empirical validation. *Information Systems Research*, 19(4), 417–433. https://doi.org/10.1287/isre.1070.0165
- Ringle, C. M., Da Silva, D., & Bido, D. D. S. (2014). Modelagem de equações estruturais com utilização do smartpls. *Revista Brasileira de Marketing*, *13*(2), 56–73. https://doi.org/10.5585/remark.v13i2.2717
- Ringle, C. M., Wende, S., & Becker, J. M. (2022). SmartPLS 4. Hamburg, Germany.
- Salla, T. G. R., Sticca, M. G., & Carlotto, M. S. (2022). Revisão integrativa sobre tecnoestresse no trabalho: Fatores individuais, organizacionais e consequências. Revista Psicologia Organizações e Trabalho, 22(3). https://doi.org/10.5935/rpot/2022.3.23232
- Savolainen, I., Oksa, R., Savela, N., Celuch, M., & Oksanen, A. (2021). COVID-19 anxiety—A longitudinal survey study of psychological and situational risks among finnish workers. *International Journal of Environmental Research and Public Health*, 18(2): 794. https://doi.org/10.3390/ijerph18020794
- Schönhofen, F. D. L., Neiva-Silva, L., Almeida, R. B. D., Vieira, M. E. C. D., & Demenech, L. M. (2020). Transtorno de ansiedade generalizada entre estudantes de cursos de pré-vestibular. *Jornal Brasileiro de Psiquiatria*, 69(3), 179–186. <a href="https://doi.org/10.1590/0047-2085000000277">https://doi.org/10.1590/0047-2085000000277</a>
- Schuch, H. S., Cademartori, M. G., Dias, V. D., Levandowski, M. L., Munhoz, T. N., Hallal, P. C., & Demarco, F. F. (2023). Depression and anxiety among the university community during the covid-19 pandemic: A study in Southern Brazil. *Anais Da Academia Brasileira de Ciências*, 95(1): e20220100. <a href="https://doi.org/10.1590/0001-3765202320220100">https://doi.org/10.1590/0001-3765202320220100</a>
- Sharma, S., & Gupta, B. (2023). Investigating the role of technostress, cognitive appraisal and coping strategies on students' learning performance in higher education: A multidimensional transactional theory of stress approach. *Information Technology & People*, 36(2), 626–660. <a href="https://doi.org/10.1108/ITP-06-2021-0505">https://doi.org/10.1108/ITP-06-2021-0505</a>
- Spitzer, R. L., Kroenke, K., Williams, J. B. W., & Löwe, B. (2006). A brief measure for assessing generalized anxiety disorder: The GAD-7. *Archives of Internal Medicine*,

- 166(10), 1092–1097. https://doi.org/10.1001/archinte.166.10.1092
- Stein, M. B. (2020). COVID-19 and anxiety and depression in 2020. Depression and Anxiety, 37(4), 302–302. https://doi.org/10.1002/da.23014
- Stein, M. B., & Sareen, J. (2015). Generalized anxiety disorder. New England Journal of Medicine, 373(21), 2059–2068. https://doi.org/10.1056/NEJMcp1502514
- Torales, J., Torres-Romero, A. D., Di Giuseppe, M. F., Rolón-Méndez, E. R., Martínez-López, P. L., Heinichen-Mansfeld, K. V., Barrios, I., O'Higgins, M., Almirón-Santacruz, J., Melgarejo, O., Ruiz Díaz, N., Castaldelli-Maia, J. M., & Ventriglio, A. (2022). Technostress, anxiety, and depression among university students: A report from Paraguay. *International Journal of Social Psychiatry*, 68(5), 1063–1070. https://doi.org/10.1177/00207640221099416
- Upadhyaya, P., & Vrinda. (2021). Impact of technostress on academic productivity of university students. *Education and Information Technologies*, 26(2), 1647–1664. <a href="https://doi.org/10.1007/s10639-020-10319-9">https://doi.org/10.1007/s10639-020-10319-9</a>
- Vasiliadis, H.-M., Desjardins, F., Roberge, P., & Grenier, S. (2020). Sex differences in anxiety disorders in older adults. *Current Psychiatry Reports*, 22(12): 75. https://doi.org/10.1007/s11920-020-01203-x
- Wang, X., Tan, S. C., & Li, L. (2020). Technostress in university students' technology-enhanced learning: An investigation from multidimensional person-environment misfit. *Computers in Human Behavior*, 105: 106208. https://doi.org/10.1016/j.chb.2019.106208
- Weil, M. M., & Rosen, L. D. (1997). Technostress: Coping with technology@ work@ home@ play. John Wiley.
- Weldon, A., Ma, W. W. K., Ho, I. M. K., & Li, E. (2021). Online learning during a global pandemic: Perceived benefits and issues in higher education. *Knowledge Management & E-Learning*, 13(2), 161–181. <a href="https://doi.org/10.34105/j.kmel.2021.13.009">https://doi.org/10.34105/j.kmel.2021.13.009</a>
- Wittchen, H.-U. (2002). Generalized anxiety disorder: Prevalence, burden, and cost to society. *Depression and Anxiety*, 16(4), 162–171. https://doi.org/10.1002/da.10065
- Woicolesco, V. G., Morosini, M., & Marcelino, J. M. (2022). COVID-19 and the crisis in the internationalization of higher education in emerging contexts. *Policy Futures in Education*, 20(4), 433–442. <a href="https://doi.org/10.1177/14782103211040913">https://doi.org/10.1177/14782103211040913</a>
- Xiao, H., Shu, W., Li, M., Li, Z., Tao, F., Wu, X., Yu, Y., Meng, H., Vermund, S. H., & Hu, Y. (2020). Social distancing among medical students during the 2019 coronavirus disease pandemic in china: Disease awareness, anxiety disorder, depression, and behavioral activities. *International Journal of Environmental Research and Public Health*, 17(14): 5047. <a href="https://doi.org/10.3390/ijerph17145047">https://doi.org/10.3390/ijerph17145047</a>
- Zainal Badri, S. K., & Wan Mohd Yunus, W. M. A. (2022). The relationship between academic vs. Family/personal role conflict and malaysian students' psychological wellbeing during COVID-19 lockdown. *Journal of Further and Higher Education*, 46(1), 76–88. https://doi.org/10.1080/0309877X.2021.1884210